


Data Sheet





Physical Specification

Body Quality corrosion resistant brass construction.

Lens Frosted custom polycarbonate lens.

Reflector High efficiency, reflective coated polycarbonate.

Mounting Options Ground mounted. Suitable for concrete and masonry applications.

Mounting Collar included (compatibile with Ø63mm Orange

Electrical Conduit).

Weight (kg) 1

Operating Tempurature -20°C to +50°C

IP Rating IP67

Electrical Specification and Performance

Input Voltage 24VDC.

Total Load 4 watts. >90 lumens per watt
Driver Driver onboard technology.
Remote Power Supply 4 watts. >90 lumens per watt.

Control Requires clean on/off signal. If switching via automation relays use

on/off. Do not use dimming relays as these may leak residual

voltage.

Dimming Triac or Dali available with approved Power Supply and compatible

dimming control.

Certifications



Finishes









BLK Matt Black powder coat

BZE Bronze
COP Copper
NKL Nickel

Installation Instructions

Ground or deck mounted. Suitable for timber and masonry applications. Supplied with custom designed mounting collar for concrete installation.

Refer to Product page or Technical Resources page to download Installation Sheet.

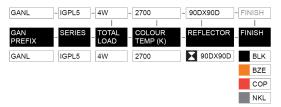


Data Sheet

Standard or Custom Configurations

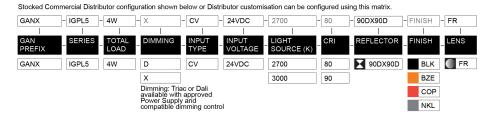
Standard range - locally stocked item

Designed to suit a variety of residential and landscaping applications the Standard range is readily available from your local Distributor. To identify your unique ordering code simply add your chosen finish to the end of the code matrix as shown below.



Custom configuration - commercial specification

If required, we can provide a Custom solution to suit your large residential or commercial project. The following code matrix shows the options available. Production, costs and timing will vary depending on customisation. For assistance, speak to your local Commercial Distributor.



Warranty

5 years.

Refer to Technical Resources page to download Warranty Statement.

Wiring Guide

Refer to Technical Resources page to download Wirring Diagram/s.

Related Items for Installation

The following items are available to assist with installation and/or warranty compliance.







ADHESIVE LINED TUBE 24-6MM X 110MM 10 PIECES



POWER SUPPLY UNIT 60W





Data Sheet

Related Fittings in Range

The following fittings are also available in the Inground Path Lights range.



INGROUND PATH LIGHT 90D COP