

Physical Specification

Body Quality corrosion resistant brass construction.

Lens Clear tempered glass.

Reflector High efficiency, reflective coated polycarbonate. 40ø reflector fitted

Standard. $20 \emptyset / 60 \emptyset$ optional. Refer to Custom Configuration Matrix.

Mounting Options Ground or surface. Stake (160mm) included. Surface Mount

accessory available.

Weight (kg) 1.03

Operating Tempurature -20øC to +50øC

IP Rating IP66

Electrical Specification and Performance

Input Voltage 24VDC.

Total Load 4 watts. >90 lumens per watt.

Driver Driver onboard technology.

Remote Power Supply Recommended Meanwell HLG Series 24VDC constant voltage

(sold separately). Consider adding remote control and constant

voltage.

Control Requires clean on/off signal. If switching via automation relays use

on/off. Do not use dimming relays as these may leak residual

voltage.

Dimming Triac or Dali available with approved Power Supply and compatible

dimming control

Certifications

Finishes









BLK Matt Black powder coat

BZE Bronze
COP Copper
NKL Nickel

Installation Instructions

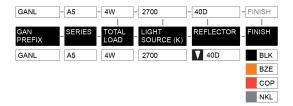
Ground or surface. Stake (160mm) included. Surface Mount accessory available. Refer to Product Page or Technical Resources page to download Installation Sheet.



Standard or Custom Configurations

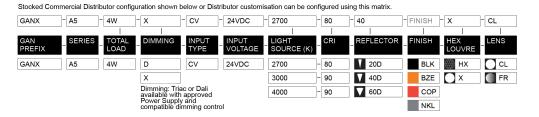
Standard range - locally stocked item

Designed to suit a variety of residential and landscaping applications the Standard range is readily available from your local Distributor. To identify your unique ordering code simply add your chosen finish to the end of the code matrix as shown below.



Custom configuration - commercial specification

If required, we can provide a Custom solution to suit your large residential or commercial project. The following code matrix shows the options available. Production, costs and timing will vary depending on customisation. For assistance, speak to your local Commercial Distributor.



Light Performance

Refer to next page for lighting performance diagrams.






Light Performance

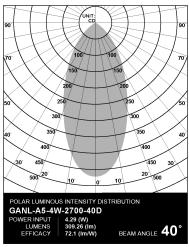
Photometrics Photometrics

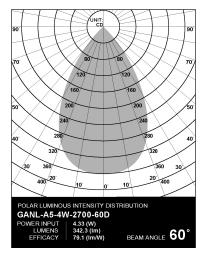
Diagram is based on test results as referred. Refer to Technical Resources

page to view Photometric Diagram where applicable.

IES Refer to Technical Resources page to download IES file.









Warranty

5 years. Applicable on purchases from 01/01/19. Refer to Technical Resources page to download Warranty Statement.

Wiring Guide

Refer to Technoial Resources page to download Wiring Diagram/s.



Diagram is a guide only. Wire colours and polarity may change depending on fixture and country

Accessories

Associated accessories sold separately. Refer to Accessories.



ACCENT 5 HOOD COP



RISER 220 COP



RISER 420 COP



SURFACE MOUNT COP

Related Items for Installation

The following items are available to assist with installation and/or warranty compliance.



DC CABLE 2.9MM² 100M



ADHESIVE LINED END CAP 12-4MM 50 PIECES



POWER SUPPLY UNIT 60W

Related Fittings in Range

The following fittings are also available in the Accent Lights range.



ACCENT 8 COP

