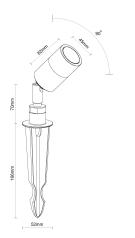
Accent 5 Bronze

gardens at night[®]

Data Sheet



Physical Specification

Body Lens	Quality corrosion resistant brass construction. Clear tempered glass.
Reflector	High efficiency, reflective coated polycarbonate. 40ø reflector fitted Standard. 20ø/60ø optional. Refer to Custom Configuration Matrix.
Mounting Options	Ground or surface. Stake (160mm) included. Surface Mount accessory available.
Weight (kg)	1.03
Operating Tempurature	-20øC to +50øC
IP Rating	IP66

Electrical Specification and Performance

Input Voltage	24VDC.
Total Load	4 watts. >90 lumens per watt.
Driver	Driver onboard technology.
Remote Power Supply	Recommended Meanwell HLG Series 24VDC constant voltage (sold separately). Consider adding remote control and constant voltage.
Control	Requires clean on/off signal. If switching via automation relays use on/off. Do not use dimming relays as these may leak residual voltage.
Dimming	Triac or Dali available with approved Power Supply and compatible dimming control
Certifications	£4835

Finishes



Installation Instructions

Ground or surface. Stake (160mm) included. Surface Mount accessory available. Refer to Product Page or Technical Resources page to download Installation Sheet.

For inspiration on lighting your landscape and to find a Gardens at Night stockist or distributor visit www.gan.com.au

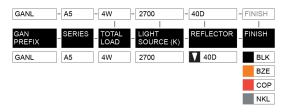
gardens at night[®]

Data Sheet

Standard or Custom Configurations

Standard range - locally stocked item


Designed to suit a variety of residential and landscaping applications the Standard range is readily available from your local Distributor. To identify your unique ordering code simply add your chosen finish to the end of the code matrix as shown below.



Custom configuration - commercial specification

If required, we can provide a Custom solution to suit your large residential or commercial project. The following code matrix shows the options available. Production, costs and timing will vary depending on customisation. For assistance, speak to your local Commercial Distributor.

Stocked Commercial Distributor configuration shown below or Distributor customisation can be configured using this matrix.



Light Performance

Refer to next page for lighting performance diagrams.

gardens at night"

For inspiration on lighting your landscape and to find a Gardens at Night stockist or distributor visit www.gan.com.au

Data Sheet

Photometrics Photometrics Diagram is based on test results as referred. Refer to Technical Resources page to view Photometric Diagram where applicable. IES IES Refer to Technical Resources page to download IES file. 70 100 120 1200 1400 1600 1600 30 1800 20 201 1800 10 10 POLAR LUMINOUS INTENSITY DIS GANL-A5-4W-2700-20D 4.19 (W) 371.3 (Im) 88.7 (Im/W VER INPUT LUMENS EFFICACY BEAM ANGLE 20 NIT 70 40 450 30 20 10 POLAR LUMINOUS INTENSITY DISTRIBUTION GANL-A5-4W-2700-40D 4.29 (W) 309.26 (Im) 72.1 (Im/W BEAM ANGLE 40 70 320 360 30 360 20-400 400 20 10 10 POLAR LUMINOUS INTENSITY DISTRIBUTION GANL-A5-4W-2700-60D 4.33 (\ 342.3 79.1 (I BEAM ANGLE 60

Light Performance

gardens at night

For inspiration on lighting your landscape and to find a Gardens at Night stockist or distributor visit www.gan.com.au

Data Sheet

Warranty

5 years. Applicable on purchases from 01/01/19. Refer to Technical Resources page to download Warranty Statement.

Wiring Guide

Refer to Techncial Resources page to download Wiring Diagram/s.

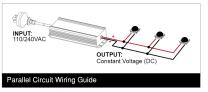


Diagram is a guide only. Wire colours and polarity may change depending on fixture and country.

RISER 220

BZE

Accessories

Associated accessories sold separately. Refer to Accessories.







HOOD BZE

RISER 420 BZE

MOUNT BZE

Related Items for Installation

The following items are available to assist with installation and/or warranty compliance.



Related Fittings in Range

The following fittings are also available in the Accent Lights range.



gardens at night

For inspiration on lighting your landscape and to find a Gardens at Night stockist or distributor visit www.gan.com.au