



#### **Physical Specification**

Body Quality corrosion resistant brass construction.

Lens Frosted tempered glass.

Mounting Options Wall or surface mounted.

Weight (kg) 1.1

Operating Tempurature -20øC to +50øC

IP Rating IP66

## **Electrical Specification and Performance**

Input Voltage 24VDC.

Total Load 4 watts. >90 lumens per watt.

Driver Driver onboard technology.

Remote Power Supply Recommended Meanwell HLG Series 24VDC constant voltage

(sold separately). Consider adding remote control and constant

voltage

Control Requires clean on/off signal. If switching via automation relays use

on/off. Do not use dimming relays as these may leak residual

voltage

Dimming Triac or Dali available with approved Power Supply and compatible

dimming control

Certifications



**Finishes** 







■ BLK Matt Black powder coat

■ BZE Bronze ■ COP Copper ■ NKL Nickel

#### **Installation Instructions**

Wall or surface mounted.

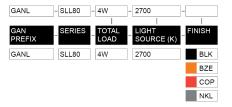
Refer to Product Page or Technical Resources page to download Installation Sheet.



## **Standard or Custom Configurations**


Standard range - locally stocked item

Designed to suit a variety of residential and landscaping applications the Standard range is readily available from your local Distributor. To identify your unique ordering code simply add your chosen finish to the end of the code matrix as shown below.



Custom configuration - commercial specification

If required, we can provide a Custom solution to suit your large residential or commercial project. The following code matrix shows the options available. Production, costs and timing will vary depending on customisation. For assistance, speak to your local Commercial Distributor.

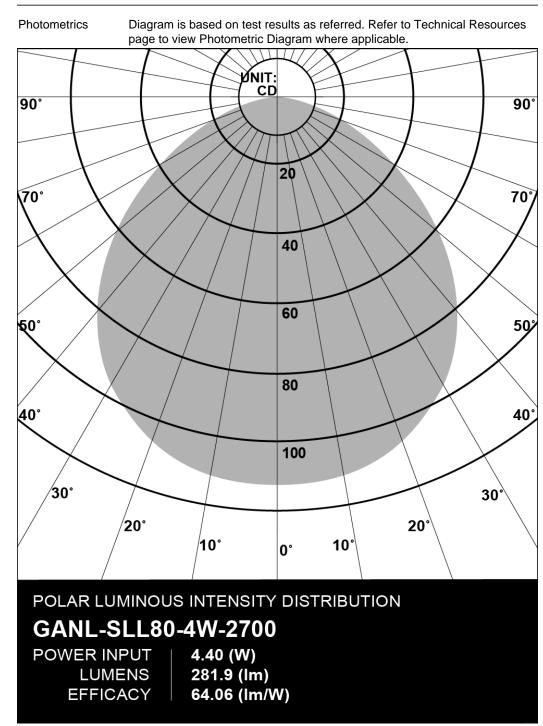


# **Light Performance**

Refer to next page for lighting performance diagrams.







# Warranty

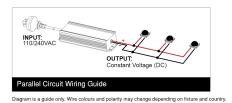
5 years. Applicable on purchases from 01/01/19.

Refer to Technical Resources page to download Warranty Statement.



# Wiring Guide

Refer to Techncial Resources page to download Wiring Diagram/s.



#### **Related Items for Installation**

The following items are available to assist with installation and/or warranty compliance.



DC CABLE 2.9MM<sup>2</sup> 100M



ADHESIVE LINED END CAP 12-4MM 50 PIECES



POWER SUPPLY UNIT 60W

# **Related Fittings in Range**

The following fittings are also available in the Step Lights range.



STEP LIGHT ROUND 100 BZE