



### **Physical Specification**

Body Quality corrosion resistant brass construction.

Lens Clear tempered glass.

Reflector High efficiency, reflective coated polycarbonate. 40° reflector fitted

Standard. 20°/60° optional. Refer to Custom Configuration Matrix.

Mounting Options Ground or surface. Stake (220mm) included. Surface Mount

accessory available.

Weight (kg) 1.8

Operating Tempurature -20°C to +50°C

IP Rating IP66

### **Electrical Specification and Performance**

Input Voltage 24VDC.

Total Load 11 watts. >90 lumens per watt.

Driver Driver onboard technology.

Remote Power Supply Recommended Meanwell HLG Series 24VDC constant voltage

(sold separately). Consider adding remote control and constant

voltage.

Control Requires clean on/off signal. If switching via automation relays use

on/off. Do not use dimming relays as these may leak residual

voltage.

Dimming Triac or Dali available with approved Power Supply and compatible

dimming control

Certifications

## **Finishes**





■ BLK Matt Black powder coat ■ BZF Bronze

#### Installation Instructions


Ground or surface. Stake (220mm) included. Surface Mount accessory available. Refer to Product Page or Technical Resources page to download Installation Sheet.



### **Standard or Custom Configurations**

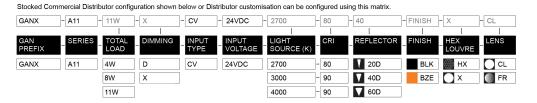
#### Standard range

Designed to suit a variety of residential and landscaping applications the Standard range is readily available from your local Distributor. To identify your unique ordering code simply add your chosen finish to the end of the code matrix as shown below.



#### Custom configuration

If required, we can provide a Custom solution to suit your large residential or commercial project. The following code matrix shows the options available for customisation. For information, speak to your local Commercial Distributor.



### **Light Performance**

Refer to next page for lighting performance diagrams.



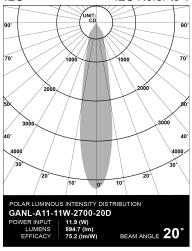
# **Light Performance**

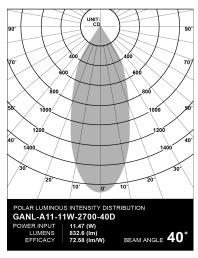
Photometrics Photo

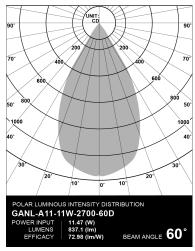
Diagram is based on test results as referred. Refer to Technical Resources

page to view Photometric Diagram where applicable.

IES Refer to Technical Resources page to download IES file.







## Warranty

5 years. Applicable on purchases from 01/01/19. Refer to Technical Resources page to download Warranty Statement.

# Wiring Guide

Refer to Technicial Resources page to download Wiring Diagram/s.

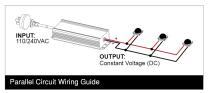


Diagram is a guide only. Wire colours and polarity may change depending on fixture and country

#### **Accessories**

Associated accessories sold separately. Refer to Accessories.



RISER 220 BLK



RISER 420 BLK



SURFACE MOUNT BLK

# **Related Items for Installation**

The following items are available to assist with installation and/or warranty compliance.



DC CABLE 2.9MM<sup>2</sup> 100M



ADHESIVE LINED END CAP 12-4MM 50 PIECES



POWER SUPPLY UNIT 60W

### **Related Fittings in Range**

The following fittings are also available in the Accent Lights range.



ACCENT 5 BLK



ACCENT 8 BLK